



$\begin{array}{c} {\rm Acceleration\ Status}\\ \nu\ {\rm Factory\ }\mu\ {\rm Collider\ Collaboration\ Meeting} \end{array}$

J. Scott Berg Brookhaven National Laboratory 11 June 2003

1







- Recirculating linacs: Alex Bogacz
- Synchrotrons: Al Garren, Bob Palmer, Don Summers
- Non-scaling FFAGs: Scott Berg, Carol Johnstone, Eberhard Keil, Shane Koscielniak, Bob Palmer, Andy Sessler, Dejan Trbojevic
- RF Cavity research: P. Barnes, S. Calatroni, E. Chiaveri, R. Geng, Don Hartill, Steve Kahn, R. Losito, Hasan Padamsee, H. Preis, J. Sears
- Scaling FFAGs: Masamitsu Aiba, Shinji Machida, Yoshiharu Mori, Takasi Obana, C.
 Ohmori, Toru Ogitsu, T. Yokoi, Masahiro Yoshimoto
- European effort: Bruno Autin, Klaus Bongardt, Jean-Marie De Conto, Jie Gao, François Méot, Luigi Palumbo, Jaroslaw Paswternak, Graham Rees, Bruno Spataro, Franco Tazzioli, André Verdier



Recirculating Linac

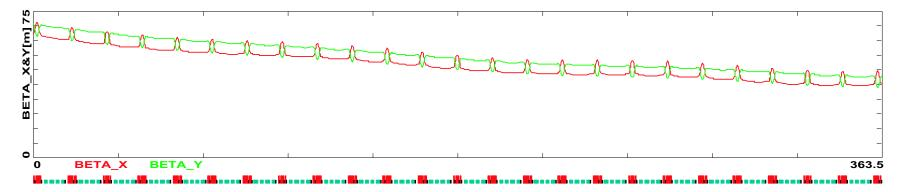


- Improvements from Study II
- In Study II, factor of 2 emittance blow-up
- This has been eliminated
 - Linacs now have a beta-beat; this reduces the severity of matching from linac to arc
 - Improved sextupole correction scheme in arcs
- Work on design for smaller longitudinal emittance from ring cooler
- Europeans may be looking into polytrons
 - Multiple coils in single aperture

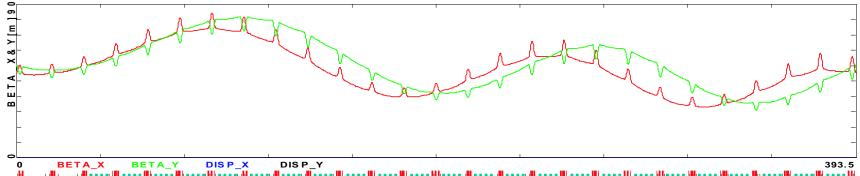
Recirculating Linacs Final-Pass Linac Beta Functions

BROOKHAVEN NATIONAL LABORATORY





Original



. . and a state of the second III - - - III - - - III - - - ------

New





- Design work being done on fast-ramping synchrotrons
- Long 26.5 m magnets with alternating gradient combined-function focusing by changing lamination profile
- 4–20 GeV, 917 m ring, 12 turns, 37 μ s
- Low acceptance (4 mm, compared to 30 mm): need more cooling
 - Stored energy increases drastically otherwise
- 4600 Hz, 18 26.5 m magnets with 110 kJ stored in each
- Power supplies: 180 @ 6 kV, 52 kA
- Grain-oriented silicon steel, thin laminations
 - Eddy current losses: 350 kW
- Eddy current losses in copper conductor: 170 kW (only 8 kW I^2R)



FFAGs: Non-Scaling

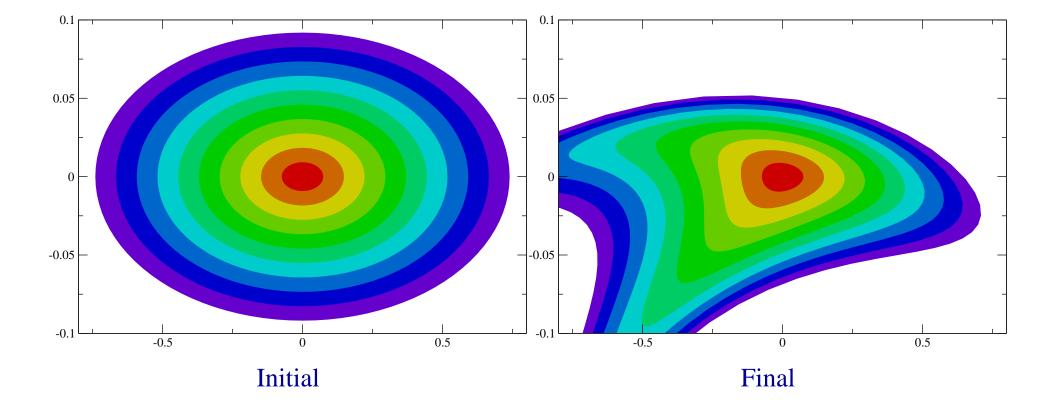


- Carol Johnstone did original FODO FFAG design long ago
- At FFAG workshop, others came to understanding of how to design these
 - Rapidly producing designs for cost optimization
 - RF requirements reduced with shorter cells, more cells
- Converging on triplet lattice
 - Carol suggested at FFAG workshop: only one gap per cell for RF, keeps cells short
 - Dejan's minimum emittance lattice has evolved toward these also
- Longitudinal phase space transmission limits amount of cost reduction
 - Longitudinal dynamics being studied: Berg, Koscielniak, Palmer
- Can use C-magnets for injection/extraction: lowest magnitude field at outside

Non-Scaling FFAG Longitudinal Phase Space

BROOKHAVEN NATIONAL LABORATORY









- Palmer has developed approximate cost formulas for magnets, RF
- Cost comparison between various FFAG schemes
 - Existing scaling FFAG designs are more costly than non-scaling
 - Cost per GeV much better for smaller energy range
 - Cost per GeV increases for lower energy ranges
- Racetrack may be cost effective alternative
 - Arc cells with almost no drift, RF in straights
 - Need adiabatic transitions: difficult
- Find that arc costs are sometimes reduced when ring gets longer
 - Smaller apertures and/or lower fields
- Relative results are independent of cost model
- Should give serious consideration to less cooling and larger acceleration aperture



RF Cavities



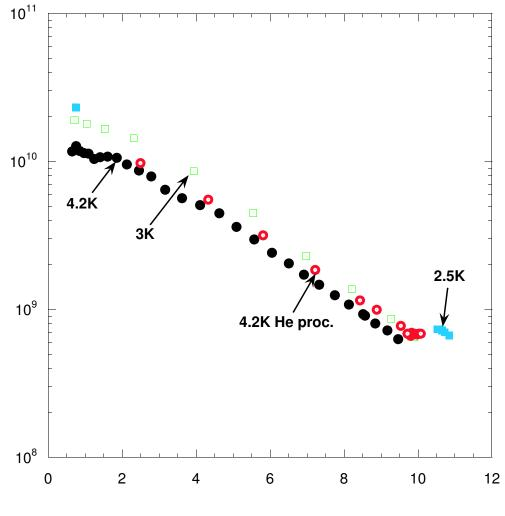
- Experiments at Cornell on 200 MHz SC RF
 - Have achieved 12 MV/m (goal: 17 MV/m)
 - Large Q-slope preventing getting to higher gradients
- Studies of gap needed between cavity and magnets
 - Keep gap as low as possible: improves performance in FFAG
 - Only need fields at 0.1 T at cavity once it is cooled
 - \star 0.1 Gauss before cooled: watch residual magnetization
 - Looks like we can do this with 50 cm gap
- Room temperature cavities probably not OK for FFAGs
 - Need large stored energy due to beam loading
 - Requires very high peak power for room temperature: cost prohibitive



SCRF Testing at Cornell



- Achieved 11 MV/m
- Large Q-slope
 - Larger than predicted
 - Depends on temperature: ⁸ surface characteristics
 - Nb film and Cu substrate
- Input power coupoler limits gradient



Eacc [MV/m]



FFAGs: Scaling



- Work being done at KEK (Y. Mori *et al.*)
- Much study of 10–20 GeV ring
- At FFAG workshop, had a 200 m radius ring designed (FODO)
 - Have $\cos \theta$ -like magnets designed, with slightly adjustable k
 - Using low-frequency RF (18–24 MHz), avoids buncher/phase rotation (no cooling)
 - Get 840 kW out of 150 kW tetrode due to low duty factor
- Have switched to a doublet ring: improved cost
 - Now has 55 m radius, slightly smaller orbit excursion
- Commissioning a scaling FFAG for protons (150 MeV)



Tasks to Come



- Maybe look at polytron techniques for RLA: easier switchyard?
- Real head-to-head comparison if types of lattices
 - Separately optimized for cost: look at triplet, FODO, doublet?
 - * Right now: approximate scaling of designed lattices
 - Really do apples-and-apples comparison of scaling and non-scaling
- Continued study of longitudinal phase space dynamics
 - Find well-defined criteria for relationship between requred voltage and time-of-flight to transmit a given longitudinal phase space volume
- Push up SCRF gradients: deal with Q-slope problem
- Determine convincingly the gap between SCRF and magnets
 - Deal with residual magnetization issue
- Full simulation: 6-D, beam loading
- Injection/extraction!!!