Updates on Proper Mesh for Pipes with/without welds

Jan. 31st -yan

Outline

- Mesh Independence Check
- Re-mesh for Pipes without weld of different half bend angles

Mesh Independence Check

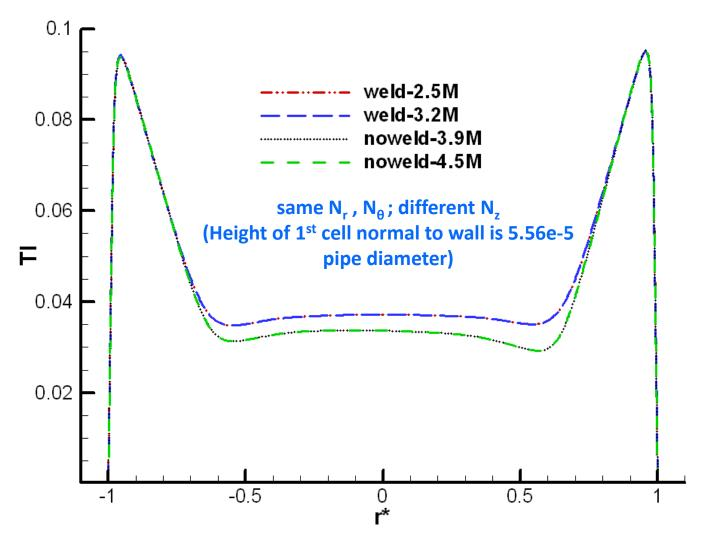


Fig. 1 Line Plots of TI at the Pipe Exit

Mesh Independence Check

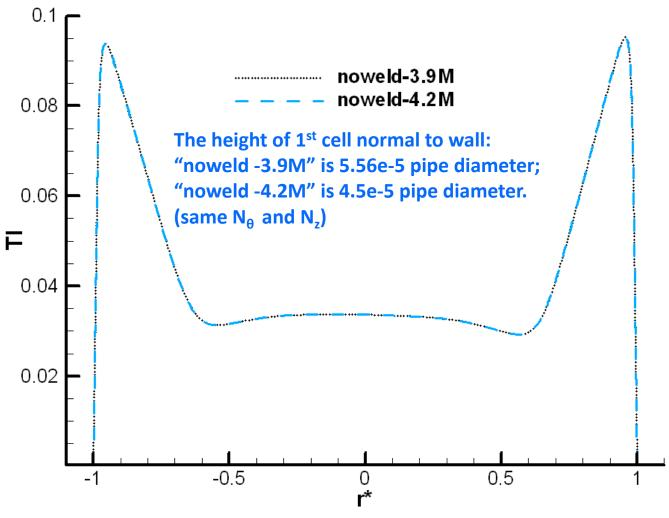
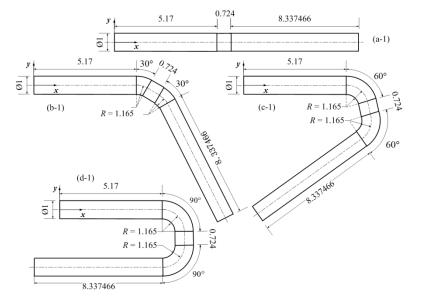


Fig. 1 Line Plots of TI at the Pipe Exit

Re-mesh for Pipes without weld of different half bend angles



The height of 1st cell normal to wall: 5.56e-5 pipe diameter;

